


# **LOKRING** & **LOKCLIP** $\rightarrow \leftarrow$

SOLDER-FREE TUBE AND HOSE CONNECTIONS

For the installation and repair of vehicle air conditioning lines



# ONE SYSTEM ENDLESS POSSIBILITIES



For more than 30 years now, VULKAN LOKRING's success has been founded on worldwide patented, unique connecting elements for refrigerant lines. In the meantime, more than 1,500,000,000 LOKRING® tube connections have been successfully used by leading car and bus manufacturers as well as manu-

facturers of refrigeration and air conditioning systems. Thanks to the new aluminium LOKRING® connectors it is possible to replace heavy tube materials like steel or copper by aluminium to reduce the total weight of the vehicle. LOKRING® & LOKCLIP is tested in accordance with EU directive 2006/40/EG.

# **LOKRING**®

The typical LOKRING® union joint consists of two LOKRINGs and one tubular joint for the acceptance of the two tube ends. Thanks to the conical inner contour of the LOKRING® and the special outer contour of the joint, the diameter of the connection is reduced during assembly to such an extent that the joint

and the tube create a hermetically sealed metal-to-metal connection. The lifetime air-tightness of the fitted connection is guaranteed by the state of permanent elastic pre-tension, which is produced by the radial forces of the LOKRINGs acting in the opposite direction to the tube-joint connection.

250 BAR (3750 PSI)

CORROSION TEST ACCORDING TO **ISO 9227 NSS** BURST PRESSURE TEST UP TO

## **LOKRING**° – MATERIAL COMBINATIONS

ALTERNATING PRESSURE TEST WITH **250,000 CYCLES** 

TESTED ACCORDING TO EU DIRECTIVE 2006/40/EG

TENSILE TEST ACCORDING TO EN 10 204

TEMPERATURE CHANGE **CYCLE TEST** 

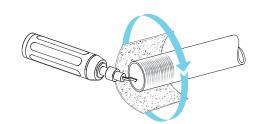




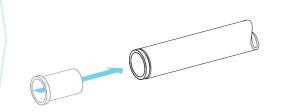
### **LOKRING® – ASSEMBLY**

The following illustration is only showing the principle of a LOKRING® assembly. Always respect the detailed assembly instructions on www.vulkan.com.

STEP 01 | CLEAN AND DEBURR THE TUBE



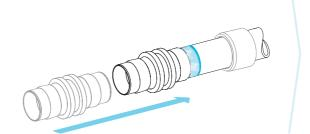
STEP 02 | PLACE THE INSERT INTO THE TUBE



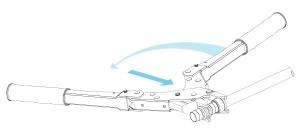
STEP 03 | APPLY LOKPREP ALL AROUND THE TUBE



STEP 04 | INSERT THE TUBE TO THE STOP



STEP 05 | ASSEMBLE THE RINGS TO THE STOP



# **LOKCLIP**

LOKCLIP technology provides you with a simple and low-cost alternative to pressed and screwed connections for tubes. LOKCLIPs can be used to set up both hose-to-hose and hose-to-tube connections for all conceivable repair situations. The system, comprising stainless steel clips, clip position

holder and contoured joint practically excludes application mistakes during assembly. Alongside the important SAE J2064, LOKCLIPs meet all the required standards.

## **LOKCLIP – MATERIAL COMBINATIONS**

 $\begin{array}{c} \text{OPERATING TEMPERATURE} \\ \textbf{-40°C} - \textbf{135°C} \end{array}$ 



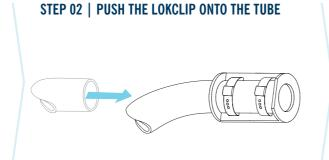


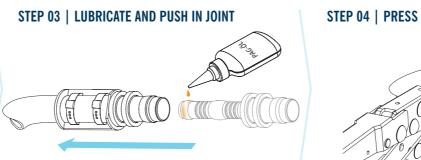


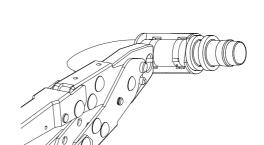
## **LOKCLIP – ASSEMBLY**

 $The following illustration is only showing the principle of a LOKCLIP assembly. Always \ respect the \ detailed \ assembly instructions \ on \ www.vulkan.com.$ 

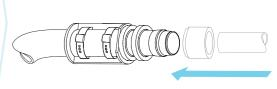
STEP 01 | INSERT STAINLESS STEEL CLIPS







STEP 05 | SET UP A TUBE CONNECTION



#### www.vulkan.com



**Australia** 

VULKAN Australia PTY LTD 12 Wollong Street, PO Box 790 AU - 2250 North Gosford NSW Phone +61 2 43 22 85 33 Fax +61 2 43 22 85 99 Mail info@vulkan.com.au



VULKAN Benelux Van Coulsterweg 3 NL-2952 CB Alblasserdam Phone +31 7 86 81 07 80 Fax +31 7 86 81 07 99 Mail lokring@vulkan-benelux.com



#### Rrasil

VULKAN DO BRASIL Ltda. Av. Tamboré 1113 Alphaville Industrial BR-CEP 06460-915 Barueri, SP Phone +55 11 41 66 66 00 Fax +55 11 41 95 19 71



#### China

Shanghai Branch of WUXI VULKAN Technologies Co,.Ltd Room 906-907, Yi Xiang Building No. 1599, Road Yan An (W) CN - 200050 Shanghai Phone +86 21 52 37 70 01

Mail lokring@vulkan-brasil.com.br

+86 21 52 37 70 04 Mail info@vulkan-lokring-china.com France

VULKAN France SA

12 avenue Emile Zola - ZAC de L'Agavon F - 13170 Les Pennes Mirabeau Phone +33 4 42 02 21 06 Fax +33 4 42 02 21 09 Mail ppeignard@vulkan.fr



#### **Great Britain**

VULKAN INDUSTRIES Ltd. Archer Road/Armytage Road GB-HD6 1XF Brighouse, West Yorkshire Phone +44 14 84 71 22 73

Fax +44 14 84 72 13 76 Mail info@vulkan.co.uk



#### India

VULKAN Technologies PVT LTD. GAT NO 399. Plot no 6. Village-Bhare, Pirangut Ind. Area Tal. Mulshi IN - 412111 Pune Phone +91 20 66 76 55 27

Fax +91 20 66 76 55 51 Mail prashant.patel@vulkanindia.com

#### Italy

VULKAN Italia S.R.L. Via dell` Agricoltura 2 I - 15067 Novi Ligure (AL) Phone +39 01 43 31 02 11 Fax +39 01 43 32 97 40 Mail info@vulkan-italia.it

Nippon VULKAN Co., Ltd. 6-28 Nishikobari - Ina-machi Kitaadachi-gun F - Saitama 362-0811

Phone + 81 4 8729 0202 Fax + 81 4 8729 0055 Mail info@vulkan-nippon.co.jp

#### Korea

VULKAN Korea Corporation 1153-8, Jung 1-Dong 4th floor, Samsung Haeundae Bldg, Haeundae-Gu Busan 612-847

Phone +82 51 256 2473 Fax +82 51 256 2474

Mail kim-namseol@vulkan-korea.co.kr

Snain

VULKAN ESPAÑOLA, S.A. Avda. Montes de Oca 19, Nave 7 E-28703 San Sebastián de los Reves (Madrid) Phone +34 9 13 59 09 71 Fax +34 9 13 45 31 82 Mail vulkan@vulkan.es

South Africa

VULKAN South Africa PTY LTD Suite 73 Private Bag X18 ZA - 7701 Rondebosch Phone +27 2 15 51 51 94 Fax +27 2 16 85 89 12 Mail info@vulkansa.co.za

Turkey

VULKAN TURKEY Mühendislik, Denizcilik ve San. Ürünleri Tic. Ltd. Şti FSM mah. Özbek sok. ME plaza No10 Kat 2 TR - 34810 Kavacik / Istanbul Phone +90 216 680 0535 -36

Fax +90 216 680 0537

Mail kagan.hasircioglu@vulkan.com



American VULKAN Corporation 2525 Dundee Road FL 33884 Winter Haven, USA Phone +01 86 33 24 24 24 Fax +01 86 33 24 40 08

Mail vulkanusa@vulkanusa.com

For a current list of Authorised Distributors for other locations, please refer to our website www.vulkan.com.

